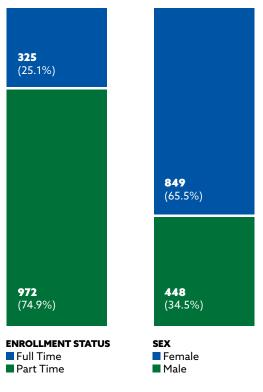


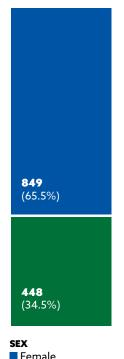
STUDENT PROFILE SPRING 2022

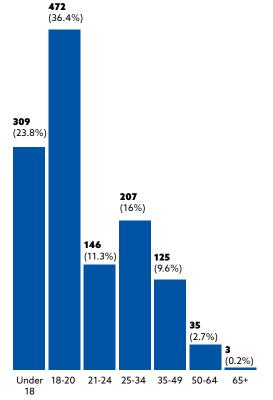
Total Headcount 1,297

Total FTE* 677









RACE		
White	917	70.7%
Hispanic	129	9.9%
Black or African American	96	7.4%
Two or More Races	55	4.2%
Asian	49	3.8%
Unknown	48	3.7%
American Indian or Alaska Native	2	0.2%
Native Hawaiian or Other PI 1	1	0.1%

STUDENT TYPE		
Continuing*	625	48.2%
Concurrently enrolled in high school	499	38.5%
First time*	84	6.5%
Returning*	51	3.9%
Transfer*	37	2.9%
Cross-registered*	1	0.1%

RESIDENCE

Columbia 510 (39.3%)	Other NY County 333 (25.7%)
Greene	Out of
445	State
(34.3%)	9 (0.7%)

*DATA DEFINITIONS

Total FTE Full time equivalent enrollment (total credit hours/15)

Continuing A student continuing enrollment from the previous semester

First-time A student enrolling with CGCC for the first time after completion of high school

Returning A student returning to CGCC after a break in enrollment of one or more semesters

Transfer A student with prior college enrollment, but new to CGCC

Cross-registered A student enrolled with another college, but taking courses at CGCC